Hardware-Aware Compression with Random Operation Access Specific Tile (ROAST) Hashing

Aditya Desai ¹ Keren Zhou ¹ Anshumali Shrivastava ¹²

Abstract

Advancements in deep learning are often associated with increasing model sizes. Training and deploying large models require sophisticated hardware and incur significantly higher costs. Thus, model compression is a widely explored approach to solving the problem. However, SOTA techniques fall short in one or more desirable aspects of compression - for instance, pruning does not reduce memory for training, quantization can only provide up to 32× compression, Hashed-Net is cache-inefficient, etc. This paper proposes a model-agnostic, cache-friendly, and hardwareaware model compression approach: Random Operation Access Specific Tile (ROAST) hashing. ROAST collapses the parameters by clubbing them through a lightweight mapping. While clubbing these parameters, ROAST utilizes cache hierarchies by aligning the memory access pattern with the parameter access pattern. ROAST is up to ${\sim}25{\times}$ faster to train and ${\sim}50{\times}$ faster to infer than the popular parameter sharing method HashedNet. Additionally, ROAST introduces global weight sharing, which is empirically and theoretically superior to local weight sharing in HashedNet, and can be of independent interest. With ROAST, we can efficiently train and deploy the model using a much smaller memory footprint $(\sim 10-100\times lesser)$ in text and image classification tasks. ROAST-MM kernel implementation is open-source 1

Proceedings of the 40th International Conference on Machine Learning, Honolulu, Hawaii, USA. PMLR 202, 2023. Copyright 2023 by the author(s).

1. Introduction

Models across different domains, including Natural Language Processing (NLP), Computer Vision (CV), and Information Retrieval (IR), are exploding in size. State-of-the-art (SOTA) results in these domains are being obtained at a disproportionate increase in model sizes, questioning the sustainability of deep learning (Thompson et al., 2021). For instance, SOTA architectures for vision include VGG (Simonyan & Zisserman, 2014) (150M params, 0.6GB) and ViT (Dosovitskiy et al., 2020) (up to 304M params, 1.2GB). Additionally, SOTA NLP models range from BERT (Devlin et al., 2018) (340M params, 1.36GB) to GShard (Lepikhin et al., 2020) (600B params, 2.4TB). Similarly, industrial-scale recommendation models such as DLRM (Naumov et al., 2019; Mudigere et al., 2021) can have up to 10s of trillions of parameters (50TB).

Large models, such as the above, come with various challenges. They need high-end distributed hardware for training and deployment, incurring higher costs. Additionally, the required model-parallel setup has higher inference and training-iteration latency for these models. Model compression is a research direction that aims to resolve these issues by reducing the memory footprint of the model. Compression of the order of 100× can eliminate the need for modelparallel setup for many SOTA models like GPT(Radford et al., 2019), Gshard(Lepikhin et al., 2020), DLRM (Naumov et al., 2019) which now can fit on a single GPU. Furthermore, compressing large models to small sizes come with immediate latency benefits. For example, (Desai et al., 2022) showed that by compressing the DLRM model $1000 \times$ and using 1 GPU instead of 8 GPUs, we could get 3× faster inference at a lower cost. Also, in the case of CPU inference, a smaller model is efficient. For example, (Diamos et al., 2016) showed that if a single RNN layer can fit in registers, it leads to $146 \times$ faster inference.

Thus, the ML community has heavily invested in model compression. A variety of model compression paradigms now exist in literature like pruning (Han et al., 2016), quantisation (Han et al., 2016), knowledge distillation (Buciluă et al., 2006), parameter-sharing (Chen et al., 2015; Desai et al., 2022), and low rank decomposition (Hrinchuk et al., 2020; Yin et al., 2021). Table 1 compares these approaches

Department of Computer Science, Rice University, Houston, Texas, United States ² ThirdAI Corp, Houston, Texas, United States. Correspondence to: Aditya Desai <Aditya.P.Desai@rice.edu>.

¹https://github.com/apd10/RzLinear/tree/stable

Table 1. Various compression techniques on three aspects (1) Memory reduction during training (apart from inference) (2) arbitrary control over memory (3) Hardware awareness / cache-efficiency * Some versions of pruning that are tuned to the underlying hardware and

are cache-efficient

	Model-memory reduction during training	Arbitrary control on memory	Cache efficient
Pruning	No	No	No*
Low-rank decomposition	Yes	No	Yes
Low-precision	Yes	No	Yes
Quantization aware training (QAT)	No	No	Yes
Parameter sharing - HashedNet	Yes	Yes	No
Knowledge Distillation	No	No	Yes
ROAST (ours)	Yes	Yes	Yes

on three considerations (1) if the model memory is reduced for training. (2) if the memory size can be controlled independently of the model, and (3) if the approach considers the underlying memory hierarchies and is cache-efficient. We want the techniques to fare positively in these three aspects. However, techniques like pruning, QAT, and knowledge distillation require us to use the memory of the original model while training and only reduce inference time memory. Additionally, there are limits to compression obtained by quantization and pruning depending on which component we are compressing. For example, we cannot prune an embedding table $(N \times d)$ more than $d \times$ as we do not want any embedding vector to have all zeros. HashedNet provides memory reduction during training and arbitrary control over memory. However, the look-ups in HashedNet are randomly and independently distributed across the total memory. This makes HashedNet cache-inefficient.

This paper presents Random Operation Access Specific Tile (ROAST) hashing, a parameter-sharing approach that provides cache-efficiency and arbitrary control over memory during training as well as inference. ROAST does not change the model's functional form and can be applied to all computational modules of a model, such as MLP layers, attention blocks, convolution layers, and embedding tables. ROAST is hardware aware: it proposes a tile-based hashing scheme tuned to the memory access pattern of the algorithmic implementation of the operation being performed. ROAST uses this hash function to recover blocks of the model from a single array of parameters - ROAST array. ROAST is superior to HashedNet due to two factors (1) Unlike HashedNet, ROAST proposes global weight-sharing where parameters are shared across the different computational modules. As we shall see, global weight-sharing is empirically and theoretically superior to local weightsharing and might be of independent interest. (2) ROAST uses block-based hashing, which is theoretically superior to count-sketch hashing used in HashedNet. (Desai et al., 2022)

We show that with ROAST, we can train a BERT-2-2 (2

layers, 2 attention heads) model on the largest available textclassification datasets (amazon-polarity, yelp-polarity) using $100 \times$ lesser memory without loss of quality. In cases where the model is overly parameterized, like using BERT-12-12 in the text classification task above, we can still obtain similar compression of $100\times$. Thus it is a good alternative to neural architecture search. The results extend to CV datasets as well. Specifically, we can train a ResNet-9 model with 10× lesser memory for the CIFAR10 dataset. Importantly, we show that ROAST, due to its hardware-aware nature, is significantly faster than HashedNet: ROAST is up to $\sim 25 \times$ faster to train and $\sim 50 \times$ faster to infer than HashedNet for large matrix multiplications. Our current implementation of ROAST matrix multiplication is about 1.34× slower than full matrix multiplication in pytorch. This is a testament to how optimized CUBLAS libraries are. We believe, with enough investigation, we can make ROAST-MM comparably efficient to pytorch-MM as well.

2. Related Work

This section briefly reviews the rich history of model compression paradigms. Model compression can be generally classified into two categories: (1) Compressing a learned model and (2) Learning a compressed model. ROAST lies in the second category.

Compressing learned models: 1) Pruning: Pruning (Zhu & Gupta, 2017) is a technique to remove parts of a large model, including weights, blocks, and layers, to make the model lighter. Pruning can be performed as a one-time operation or gradually interspersed with training. 2) Quantization: Quantization can involve reducing the precision of the parameters of a model. Mixed precision models are sometimes used where different precision is used with different weights. KMeans quantization is another type of quantization, where models' weights are clustered using KMeans, and each cluster's centroid is used for all cluster weights. Model compression, in this case, is achieved by reducing the number of distinct weights. 3) Knowledge

distillation: Knowledge distillation (Buciluă et al., 2006) is widely applied in model compression with a focus on distilled architectures. Knowledge distillation involves training a teacher model (large original model); then, a student model is trained using the logits of the teacher model. Empirically, the student model trained under this paradigm generalizes better than the student model trained standalone. Many variations exist on this basic idea of knowledge distillation.

While these techniques have successfully reduced memory for inference, one of the drawbacks of this line of compression is that the memory usage while training the model is not reduced. ROAST, however, provides a solution that reduces the model's memory during training and inference.

Learning compressed models 1) Low-rank decomposition: In this method, matrices in the model are decomposed into a product of two low-rank matrices, thus saving memory per matrix. A generalization of low-rank decomposition to tensors is called tensor-train decomposition 2) Parameter sharing: Parameter sharing approaches such as HashedNet (Chen et al., 2015) are generally used for matrix compression. These approaches randomly share weights among different parameters, reducing the model's memory usage.

This line of research provides model reduction even during training. However, Low-rank decomposition does not offer arbitrary control over memory footprint, and Hashed-Nets are inefficient due to heavy cache-trashing caused by non-local lookups. Conversely, ROAST is a model-agnostic parameter-sharing approach that can arbitrarily reduce the model size without affecting the functional form while keeping the model recovery efficient.

3. Background

HashedNet: Compressing MLP matrices Previous work (Chen et al., 2015) introduced a weight sharing method to compress weight matrices of MLP models. They map each matrix parameter to a shared parameter array using a random hash function xxhash (Collet, 2016). In the forward pass, this mapping is used to recover a weight matrix and perform matrix multiplication for each MLP layer. In the backward pass, the gradients of each weight matrix are mapped to the shared compressed array and aggregated using the sum operation. It should also be noted that each MLP layer uses an independent array of parameters. One of the main concerns with HashedNet is that memory accesses on the compressed array are non-coalesced. Thus, fetching a compressed matrix via HashedNet requires significantly more memory read transactions than fetching an uncompressed matrix for which memory accesses can coalesce. Our evaluation shows that uncoalesced memory accesses lead to high latency, especially for large matrices.

Random Block Offset Embedding Array (ROBE) for embedding compression In ROBE (Desai et al., 2022), the embedding table is generated using an array of parameters. The embedding of a token is obtained by drawing chunks of the embedding from the ROBE array. The locations of the chunks are decided randomly via light-weight universal hash functions. Authors of ROBE showed that ROBE hashing is theoretically superior to feature hashing used in HashedNet. Also, the use of chunks causes memory accesses to coalesce, making embedding lookup efficient.

ROAST proposes a component agnostic, global parameter sharing approach that tunes the hashing function to match memory accesses of algorithmic implementation of operation over available hardware, thus giving a superior parameter sharing scheme.

4. Random Operation Access Specific Tile (ROAST) Hashing

Let \mathcal{M} be the compressed memory from which parameters will be used, f be the model or the function that we want to run using \mathcal{M} , and W be the recovered weights used in f. f can be considered as a composition of operations $\{\mathcal{O}_i(X_i,W_i)\}$. By operation, we mean the smaller functions that, when composed together, give us the model f. Here X_i is the input to the operation, and W_i is the weights (i.e., learnable parameters) that \mathcal{O}_i uses. Generally, W_i s are distinct and do not share parameters.

Random Operation Access Specific Tile (ROAST) hashing is a way to perform efficient model-agnostic parameter sharing-based compression. The following distinct aspects of ROAST set it apart from previous parameter sharing-based methods. (1) ROAST is a generic technique applicable to all computational modules. (2) ROAST proposes to tune its mapping from W_i to \mathcal{M} in a way that coalesces memory accesses according to how memory is accessed during the operation. This makes ROAST efficient and up to $45\times$ faster than competing approaches like HashedNet. (3) ROAST proposes Global Memory Sharing (GMS) as opposed to Local Memory Sharing (LMS) used in HashedNet. We show GMS to be theoretically and empirically superior to LMS in Section 5 and 6.

4.1. ROAST Operations in Deep Learning

Any model f can be considered as a composition of smaller functions $\{\mathcal{O}_i(X_i,W_i)\}$. There are multiple ways to perform this decomposition depending upon what we consider a valid (or small enough) operation. In ROAST, we consider three types of operations: (1) $\mathbf{L}(l,W)$, lookup that accesses \mathcal{M} and recovers l^{th} element of W, say w. By element, we mean some particular part of W that is identifiable by an integer. An example with embedding tables is given in figure

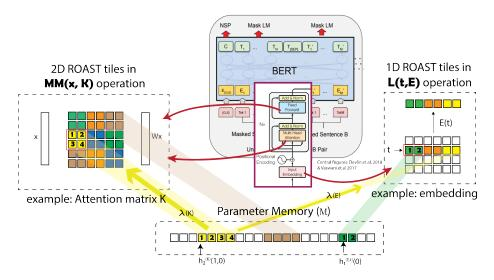


Figure 1. Generic model compression with operation-specific blocking for BERT as an example: (left) Shows how 2D tiles are mapped to \mathcal{M} in case of $\mathbf{M}\mathbf{M}$ operation. (right) Shows how 1D tiles are mapped to \mathcal{M} in case of \mathbf{L} operation. λ is the module-specific GMS scaling factor

1. (2) $\mathbf{MM}(X, W)$, matrix multiplication that multiplies X with W and returns the result, and (3) $\mathbf{N}(X)$, various operations that only act on the input but do not interact with \mathcal{M} . In ROAST, in order to limit the memory usage, we make sure that \mathbf{L} is used only on a small w and \mathbf{MM} is performed without recovering the entire matrix. We find that most deep learning models, if not all, can be written as a composition of operations \mathbf{N} , \mathbf{MM} and \mathbf{L} , where \mathbf{L} is only applied on small parameters. Let us discuss how ROAST implements \mathbf{L} and \mathbf{MM} operations in the following paragraphs.

Lookup ($\mathbf{L}(l,W)$) We recover a parameter weight w of any shape in a row-major format. Thus, we can consider w=W(l) to be a 1D vector without loss of generality. ROAST recovers w from \mathcal{M} in a blocked fashion. Consider w to be composed of chunks of size Z. Each chunk c is located in \mathcal{M} using a universal hash function h_1 and is recovered from the location $h_1(c)$ in \mathcal{M} . Let C(i) give the chunk number of index i and O(i) give the offset of i in this chunk.

$$w[i] = \lambda \mathcal{M}[h_1(C(i)) + O(i)] \quad h_1 : \mathbb{N} \to \{0, ..., |\mathcal{M}| - Z\}$$
(1)

The recovered W has λ as a scaling factor discussed in section 4.2. The hash function hashes to a range $\{0,...,|\mathcal{M}|-Z\}$ to avoid overflows while reading the memory. For example, Figure 1 (right) illustrates the embedding lookup using $\mathbf L$ with chunk size of 2. ROAST uses $\mathbf L$ to implement computational modules such as embeddings, bias vectors, and so on. We generalize the embedding lookup kernel from ROBE (Desai et al., 2022) to implement our $\mathbf L$ kernel.

Matrix multiplication ($MM(X_i, W_i)$) 2D matrix multiplication is one of the most widely used operations in deep learning. We implement our ROAST-MM kernel with pa-

rameter sharing performed in a way that the algorithm for matrix multiplication accesses coalesced pieces of \mathcal{M} . An efficient implementation of matrix multiplication on GPU follows a block multiplication algorithm to use the on-chip shared memory efficiently. While computing $C=A\times B$, A, B and C are divided in tiles of size $Z_0\times Z_1$, $Z_1\times Z_2$ and $Z_0\times Z_2$ respectively. Thus, we divide our 2D weight matrix into tiles of size $Z_1\times Z_2$. The tile, (x,y), where x and y are the coordinates of the tile, is located in \mathcal{M} in a row-major format via a universal hash function $h_2(x,y)$. Let $C_1(i,j)$ and $C_2(i,j)$ give the x-coordinate and y-coordinate of the tile to which i,j belongs. Similarly, let $O_1(i,j)$ and $O_2(i,j)$ give the x-offset and y-offset of a location (i,j) on the tile. Then, we use the following mapping for ROAST-MM,

$$W[i,j] = \lambda \mathcal{M}[h_2(C_1(i,j), C_2(i,j)) + Z_2O_1(i,j) + O_2(i,j)]$$
$$h_2 : \mathbb{N}^2 \to \{0, ..., |\mathcal{M}| - Z_1Z_2\}$$

Again, λ is the scaling factor discussed in section 4.2. The hash function hashes to a range $\{0,...,|\mathcal{M}|-Z_1Z_2\}$ to avoid overflows while reading the chunk. Figure 1 (left) illustrates ROAST-MM with a chunk size of 2×2 . The above mapping is used whenever a 2D tile is accessed in the matrix multiplication algorithm. The pseudo code for ROAST-MM is shown in algorithm 1. We talk about implementation of this kernel and its evaluation in the later part of the paper. ROAST uses ROAST-MM kernel to implement computational modules such as MLP layers, attention blocks, etc. Each module invoking ROAST kernels uses independent hash functions.

Apart from scaling each recovered parameter with module-specife λ , we can also multiply it with another independent hash function $g: \mathbb{N}^k \to \{\pm 1\}$ (k=1 or k=2).

Algorithm 1 ROAST-MM($I \times H \times O$) **Require:** $X \in \mathbb{R}^{I \times H}$, \mathcal{M} , λ , $h : \mathbb{N}^2 \to \{0, ..., |\mathcal{M}| -$ **Ensure:** $output = \mathbf{MM}(X, \mathcal{M}[h(:,:)])$ $value \leftarrow \mathbf{TILE}(Z_0, Z_2)$ ⊳ Allocate a 2D tile of size $Z_0 \times Z_2$ to accumulate results for $i \in \{0, 1, ..., \lceil I/Z_0 \rceil - 1\}$ do for $j \in \{0, 1, ..., \lceil O/Z_2 \rceil - 1\}$ do $value[:,:] \leftarrow 0$ for $k \in \{0, 1, ..., \lceil H/Z_1 \rceil - 1\}$ do $value \leftarrow value + \mathbf{MM}(X[i:i+Z_0,k:$ $k + Z_1$, $\mathcal{M}(h(k: k + Z_1, j: j + Z_2)))$ ▶ Access to the weight tile passes through the hash function $output[i:i+Z_0,j:j+Z_2] \leftarrow \lambda \times value$ end for end for

4.2. Global Memory Sharing (GMS)

HashedNet uses local memory sharing (LMS), which states that each layer will have independent compressed memory. In contrast, ROAST proposes global memory sharing (GMS), wherein we share memory across modules. However, modules cannot directly use the parameters stored in \mathcal{M} as each module's weights requires initialization and optimization at different scales. For instance, in the Xavier's initialization (Glorot & Bengio, 2010), weights are initialized with distribution Uniform $(-1/\sqrt{n}, 1/\sqrt{n})$ where n is size of the input to the module. In GMS, we must ensure that each module gets weights at the required scale. To achieve this, we first initialize the entire ROAST parameter array with values from the distribution Uniform (-1/C, 1/C)for some constant C. Then, for each module, we scale the weights retrieved from the ROAST array by a factor of $\lambda = C/\sqrt{n}$.

One can understand the benefit of GMS over LMS in terms of the number of distinct functions in f that can be expressed using a fixed \mathcal{M} . Consider a family of functions with n parameters. GMS can potentially express $|\mathcal{M}|^n$ functions across different random mappings. In LMS, let separate parameters be of sizes $n_1, n_2, ...n_k$ and each of them is mapped into memories $\mathcal{M}_1, \mathcal{M}_2, ..., \mathcal{M}_k$. Thus, $n = \sum_i n_i$ and $|\mathcal{M}| = \sum_i |\mathcal{M}_i|$. Then LMS can only express $|\mathcal{M}_1|^{n_1} |\mathcal{M}_2|^{n_2} |\mathcal{M}_k|^{n_k}$ different functions. Thus expressivity of LMS is strictly less than that of GMS and can be orders of magnitude less depending on exact values of n_i and $|\mathcal{M}_i|$. We also show that GMS is superior to LMS in terms of dimensionality reduction (feature hashing) in Section 5.

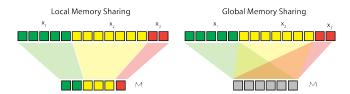


Figure 2. Local memory sharing: each module compresses its parameters separately. In Global memory sharing, all parameters from accross the modules share the same memory

4.3. Forward and Backward Passes

Recall that in ROAST, operations are of three types L, MM and N. The forward pass proceeds by applying each operation in sequence. If an operation is of type N, we directly apply its function on the input. For L and MM operations, outputs are computed according to the procedure described in Section 4.1.

The gradient of the loss w.r.t a weight w_i in \mathcal{M} is the λ -scaled aggregation of gradients of loss w.r.t all the parameters that map to this weight. For simplicity of notation, consider θ as the complete parameter, $\lambda(j)$ as the scaling factor we use for the module that θ_j belongs to, and h be the mapping from θ to \mathcal{M} . See Appendix D.1 for more details.

$$\nabla_{w_i} f(w) = \sum_{j,h(j)=i} \lambda(j) \nabla_{\theta_j} f(\theta)$$
 (2)

4.4. Implementation of ROAST-MM

The high-performance community has heavily investigated the fast implementation of the General Matrix Multiplication (GEMM) kernel, a fundamental operation in many computational workloads, including deep learning. Optimized implementations of GEMM kernels are available in vendor libraries such as cuBLAS (NVIDIA Corporation, 2022a) and CUTLASS (NVIDIA Corporation, 2022b). Unfortunately, these implementations do not support custom tile loading operations, which is the key of ROAST-MM. To implement ROAST-MM to a reasonable level of efficiency, we used Triton (Tillet et al., 2019): an intermediate language for tiled neural network computations. Triton abstracts out the shared memory management to make it helpful in customizing tiled operations with high efficiency.

In our implementation of ROAST-MM, the optimal size of coalesced tiles is a parameter that depends on the shape of the weight matrix. Therefore, different tile sizes can lead to different parallelism, occupancy, and shared memory efficiency, resulting in different execution times. We autotune this parameter to obtain the best performance for particular matrix shapes. We propose two strategies for autotuning each ROAST-MM layer - (1) Optimize the inference work-

Table 2. Experimental settings: The datasets used in experiments.

Domain	Task	Dataset	#Samples
NLP	text classification	amazon-polarity	3.6M/0.4M
NLP	text classification	yelp-polarity	560K/38K
CV	image classification	cifar10	50K/10K

load by autotuning the forward kernel and sharing the tile size with the backward kernels. (2) Optimize the training workload by autotuning the forward and backward kernels together. Extensive evaluation of this kernel is presented in appendix E.2.

5. Feature Hashing Quality: Global Memory Sharing Advantage over Local Memory Sharing

We can consider model compression as dimensionality reduction of a parameter vector (a one dimensional vector of all parameters in a model) of size n into a vector of size $|\mathcal{M}| = m$. Quality of inner-product preservation is used as a metric to measure the quality of dimensionality reduction. In terms of dimensionality reduction, ROAST uses ROBE hashing, which shows that chunk based hashing is theoretically better than hashing individual elements. In this section, we compare ROAST's GMS proposal against HashedNet's LMS using a chunck size of one. Consider two parameter vectors $x, y \in \mathbb{R}^n$, we are interested in how the inner product of parameter vectors are preserved under hashing. Let $x = [x_1, x_2, ..., x_k]$ and $y = [y_1, y_2, ..., y_k]$ be composed of k vectors of sizes $n_1, n_2, ... n_k$ where [] denotes concatentation. In LMS, let each piece map to memory of size $f_i m$ where $\sum_{i} f_{i} = 1$. The estimated inner product with GMS

$$\widehat{\langle x,y \rangle}_{G,m} = \sum_{j=1}^{m} \left[\sum_{i=1}^{n} \mathbb{I}(h(i)=j)g(i)x[i] \right] \left[\sum_{i=1}^{n} \mathbb{I}(h(i)=j)g(i)y[i] \right]$$
(3)

The estimated inner product with LMS can be written as

$$\widehat{\langle x, y \rangle}_{L,m,\vec{f}} = \sum_{l=1}^{k} \sum_{j=1}^{f_{l}m} \left[\sum_{i=1}^{n_{l}} \mathbb{I}(h(i)=j)g(i)x_{l}[i] \right] \left[\sum_{j=1}^{n_{l}} \mathbb{I}(h(i)=j)g(i)y_{l}[i] \right] \\
= \sum_{l=1}^{k} \widehat{\langle x_{l}, y_{l} \rangle}_{G,(f_{l}m)} \tag{4}$$

Theorem 5.1. Let $x, y \in R^n$ and be composed of k vectors $x = [x_1, x_2, ..., x_k]$ and $y = [y_1, y_2, ..., y_k]$. Then the inner

product estimation of global and local weight sharing are unbiased.

$$\mathbb{E}(\widehat{\langle x, y \rangle}_{G,m}) = \langle x, y \rangle \qquad \mathbb{E}(\widehat{\langle x, y \rangle}_{L,m,\vec{f}}) = \langle x, y \rangle \quad (5)$$

The variance for inner product estimation can be written as,

$$\mathbb{V}_{G}(\widehat{\langle x, y \rangle}) = \sum_{i} f_{i} V_{i} + \frac{1}{m} \left(\sum_{i,j,i \neq j} (||x_{i}||^{2} ||y_{j}||^{2}) + \langle x_{i}, y_{i} \rangle \langle x_{j}, y_{j} \rangle \right)$$

$$(6)$$

$$\mathbb{V}_L(\widehat{\langle x, y \rangle}) = \sum_i V_i \tag{7}$$

where

$$V_{l} = \frac{1}{f_{l}} \frac{1}{m} \left(\sum_{i \neq j} a_{i}^{2} b_{j}^{2} + \sum_{i \neq j} a_{i} b_{i} a_{j} b_{j} \right)$$

$$, where x_{l} = (a_{1}, a_{2}..., a_{n_{l}}) and y_{l} = (b_{1}, b_{2}..., b_{n_{l}})$$
(8)

where \mathbb{V}_L is local memory sharing variance and \mathbb{V}_G is global memory sharing variance.

Intuition: The two terms in \mathbb{V}_G can be understood as follows: The first term is the local variance with individual terms reduced by a factor of f_i . This is because each piece of the vector is being distributed in a memory that is $1/f_i \times$ larger. However, in GMS, there is a possibility of more collisions across pieces. This leads to the second term in \mathbb{V}_G . Note that, for a given x, y and a finite value for m, \mathbb{V}_G is always bounded. At the same time, \mathbb{V}_L is unbounded due to $0 < f_i < 1$ in the denominator. So if the number of pieces increases or particular f_i grows smaller, \mathbb{V}_L increases. While we cannot prove that \mathbb{V}_G is strictly less than \mathbb{V}_L , we can investigate the equation under some assumptions on the data. Practically, each piece of the parameter vector is a computational block like a matrix for multiplication or embedding table lookup. These blocks are initialized at a scale proportional to the square root of their size. So the norms of these vectors are similar. Let us assume the norm of each piece to be $\sqrt{\alpha}$. Also, let us assume that over random data distributions over x and y, all the inner products to be β in expectation. Then,

$$\mathbb{V}_{G} \approx \frac{k^{2}}{m} (\alpha^{2} + \beta^{2})$$

$$\mathbb{V}_{L} \approx \frac{1}{m} (\alpha^{2} + \beta^{2}) (\frac{1}{f_{1}} + \frac{1}{f_{2}} + \dots + \frac{1}{f_{k}})$$

$$\geq \frac{1}{m} (\alpha^{2} + \beta^{2}) k^{2} \frac{1}{(\sum f_{i})}$$

$$= \mathbb{V}_{G}$$
(9)

Table 3. Text classification task. The table shows (a) ROAST and Pruning on BERT-2-2 model comparisons w.r.t quality and convergence rate (ROAST gives high compression without loss of quality and outperforms pruning baselines). (b)GMS and LMS quality comparisons (GMS outperforms LMS) and (c) convergence comparison of GMS and LMS (GMS is faster to converge than LMS). To get a sense of variation in results on multiple runs, see figure 4 in appendix

variation in results on multiple rur	is, see iig	11	lassification Acc			
Model	size	amazon-polarity	Epochs to reach the acc	yelp-polarity	Epochs to reach the acc	Comment
BERT-2-2	37.4M	93.4	5.6	90.8	5.4	
BERT-1-1	30.3M	92.01	7.02	90.2	2.8	
ROAST-10x-GMS (BERT-2-2)	3.7M	94.6	7.3	90.8	2.8	
ROAST-100x-GMS (BERT-2-2)	393K	93.8	7.2	90.8	7.03	
PRUNE-10x (BERT-2-2)	3.74M	93.5	9.02	89.65	9	full-9-1 schedule
PRUNE-100x(BERT-2-2)	374K	91.36	9.8	89	9.8	full-9-1 schedule
PRUNE-10x(BERT-2-2)	3.74M	93.24	8.94	89.8	7	full-1-9-schedule
PRUNE-100x(BERT-2-2)	370K	90.73	9.15	87.7	9.82	full-1-9-schedule
BERT-12-12	108M	93.51	6.95	90.8	4.7	
BERT-12-12-10x-LMS	10.1M	93.49	4.84	90.9	4.69	
BERT-12-12-10x-GMS	10.1M	94.64	4.85	91.1	4.97	
BERT-12-12-100x-LMS	1M	92.9	4.87	90.7	9.03	
BERT-12-12-100x-GMS	1M	93.9	9.39	91.0	6.83	
	Text-	classification conver	gence for a specific	target accurac	y	
Model	size	amazon-	polarity	yelp-	polarity	Comment
		target	epochs	target	epochs	
BERT-12-12	108M	93.4	5	90.8	4.7	
BERT-12-12-10x-LMS	10.1M	93.4	3.77	90.9	4.69	
BERT-12-12-10x-GMS	10.1M	93.4	1.97	90.9	3.4	
BERT-12-12-100x-LMS	1M	92.9	4.78	90.7	9.09	
BERT-12-12-100x-GMS	1M	92.9	3.09	90.7	3.74	

Table 4. Image classification task: (above)We see that ResNet-9 model can be trained in $10\times$ smaller memory. (below). Pruning gives $100\times$ post-training compression but requires complete memory for training. We can prune ROAST-10x model, which uses $10\times$ lesser memory, further $10\times$ to give $100\times$ post-training model

Image-classification Acc (target: 94%)									
Model	Size	cifar-10							
ResNet-9	6.5M	94.2							
ROAST-5x	1.2M	94.58							
ROAST-10x	650K	94.15							
PRUNE-10x	650K (6.5M)	95.59							
PRUNE-100x	65K (6.5M)	94.8							
PRUNE-1000x	6.5K (6.5M)	93.34							
ROAST-10x- PRUNE-10x	65K (650K)	94.06							

Thus, V_L is greater than V_G , and it can be much greater depending on the exact values of f_i . The proof of the theorem and other details are presented in Appendix D.2

6. Experimental Evaluation

Setup: In this section, we evaluate the ROAST compression approach on two types of tasks. The details of the tasks, datasets, and models used are mentioned in Table 2. . For image-classification tasks, we choose the cifar-10 dataset and the leader for the DawnBenchmark (Coleman et al.,

2017) - a ResNet-9 model² for cifar-10. The target accuracy for this benchmark is 94%, so we perform hyper-parameter tuning to get a test accuracy of > 94%. We stop the tuning once we reach this accuracy; hence, the results for CIFAR-10 should be compared w.r.t whether it crosses 94.0%. We use the two largest available text-classification datasets for NLP tasks on huggingface (HuggingFace, 2022). For the model, we use BERT-x-y (x:number of layers, y:number of attention heads) architecture with a classification head. On both NLP datasets, using models larger than BERT-2-2 led to similar test accuracy, so we chose BERT-2-2 as the base model. The other hyperparameters for NLP tasks are { batch 64 for amazon-polarity and 32 for yelp-polarity, learning rate 2e-5, AdamW optimizer, Linear scheduler. Pruning is used as a baseline. We use iterative magnitude pruning interspersed with training. We use two schedules for pruning. "full-9-1-schedule" ('alt. 'full-1-9-schedule") means we start with the fully trained model and then perform iterative magnitude pruning to require sparsity in 9 (alt. 1) epochs and finally perform 1 (alt. 9) epoch at final sparsity.

ROAST for compression As we can see in Tables 3 and 4, with ROAST, we can achieve a similar quality of the model in a much smaller space. Specifically, we can train and deploy the BERT-2-2 model in $100 \times$ lesser space for text-classification. Similarly, we can train and deploy the

²https://github.com/apple/ml-cifar-10-faster

Table 5. Inference times of different square weight matrices using an input batch of 512. For ROAST, the tile parameters of each matrix multiplication are autotuned. The measurements were taken using TF32 on a NVIDIA A100 GPU (48GB). We used PyTorch's matmul function (MM) for the full uncompressed matrix multiplication. ■:bad ■: good

	Inference time (ms)										
			Weight matrix dimensions ($Dim \times Dim$)								
Model	\mathcal{M} size \downarrow	512	1024	2048	4096	8096	10240	20480	Average		
Full size \rightarrow		1MB	4MB	16MB	64MB	128MB	420MB	1.6GB			
PyTorch-MM		0.10	0.11	0.12	0.22	0.69	1.18	3.91	0.91		
	4MB	0.31	0.34	0.63	2.02	6.20	9.67	35.22	7.77		
	32MB	0.31	0.41	0.86	3.64	13.66	22.11	92.40	19.06		
HashedNet	64MB	0.31	0.46	1.09	6.47	31.21	42.45	178.07	37.15		
Hasileunet	128MB	0.31	0.60	1.62	9.10	34.62	56.03	229.31	47.37		
	256MB	0.32	0.62	1.82	10.25	38.28	62.67	256.22	52.88		
	512MB	0.33	0.68	2.05	10.59	40.55	65.74	272.23	56.03		
	4MB	0.28	0.30	0.27	0.48	0.99	1.36	4.83	1.22		
	32MB	0.28	0.29	0.27	0.44	1.01	1.38	4.88	1.22		
ROAST	64MB	0.28	0.29	0.27	0.44	1.00	1.40	4.93	1.23		
NOASI	128MB	0.30	0.27	0.27	0.45	1.01	1.39	4.91	1.23		
	256MB	0.30	0.27	0.27	0.44	1.01	1.40	4.90	1.23		
	512MB	0.30	0.30	0.27	0.45	1.02	1.39	4.95	1.24		

ResNet model in $10 \times$ lesser space for the same target test accuracy. Thus, ROAST is an effective method for training and deploying models on memory-constrained systems.

Managing excess parameters It is clear from Table 3 that BERT-base architecture is highly overparameterized for the tasks under consideration. However, even in this case, ROAST can control the memory footprint while maintaining the functional form of the larger model.

Pruning and ROAST We perform pruning as a baseline to ROAST. ROAST outperforms pruning in NLP tasks where pruning loses accuracy on compression. This is true for both the schedules used for pruning. also perform pruning (Han et al., 2016) on ResNet model and find that pruning gives upto $100\times$ compression. Note that pruning requires us to train the model using the memory required to store the original model. On the other hand, compression with ROAST means using lesser memory, even for training. Additionally, pruning can be used with ROAST to obtain smaller models using smaller memory. In Table 4, we see that we can prune 90% of weights in $10\times$ compressed ROAST array and still achieve the same quality.

Local vs. Global memory sharing In Table 3, we show that the quality of the model while using global memory sharing is, indeed, better than local memory sharing. This supports our theoretical observation about these memory-sharing schemes. Also, it can be seen from Table 3, that GMS converges faster than LMS.

Efficiency of ROAST operators as compared to Hashed- Net Table 7 shows the inference performance of a simple model using ROAST-MM for matrix multiplication on

compressed memory. Our model linearly transforms the input vector and computes its norm. We optimized the ROAST-MM kernel for this experiment using the inferenceoptimal strategy. We make the following observations from Table 7: (1) ROAST-MM outperforms HashedNet kernel consistently across the different multiplication workloads. On average, over different workloads, ROAST-MM is up to 45 \times faster than HashedNet. (2) ROAST-MM is $1.34\times$ slower than PyTorch-MM. This is expected as Pytorch-MM uses extremely optimized libraries for matrix multiplication and ROAST-MM implementation is comparatively underoptimized. It is still interesting to note that ROAST-MM's performance is better in terms of scaling efficiency than PyTorch-MM with the increase in workload. As the workload increases $1600 \times$ (from 512×512 to 20480×20480), PyTorch-MM takes $39 \times$ time, HashedNet takes $106 \times$ time whereas Roast-MM only takes around 16× time. We present more detailed measurements across different optimizers for training-optimal strategy in the appending E.2

7. Limitations and Future Work

This paper evaluates encoder architectures of transformers and convolution based ResNet architectures on classification tasks. A more comprehensive evaluation on different tasks — such as those involving encoder-decoder based architectures — is required to understand the effectiveness of ROAST under different circumstances. The current implementation of ROAST-MM is slower than pytorch-MM especially for smaller matrix sizes. If found widely useful in future, it would be interesting to put in more resources to make ROAST-MM implementation faster. One of the

goals of model compression, apart from reducing memory usage, is to reduce computational workload for deployment. ROAST, currently, is not devised to decrease computation; it only decreases the memory footprint of a model. Reducing computation with a small memory is left for future work.

8. Acknowledgements

This work was supported by National Science Foundation SHF-2211815, BIGDATA-1838177, ONR DURIP Grant, and grants from Adobe, Intel, Total, and VMware. We also thank Zichang Liu for giving helpful writing comments on the paper.

9. Conclusion

Traditionally model compression has focused on memory reduction during inference. However, model memory during training is also an important consideration. While some of the existing methods such as HashedNet and Low-rank factorisation provide model reduction during training, these methods either do not provide cache-efficient model recovery or have implicit cap on memory reduction. ROAST overcomes these obstacles and provides a cache-efficient, arbitrary control over the memory footprint of model during training and inference. ROAST, essentially provides a practical parameter sharing method. ROAST is theoretically better than HashedNet in terms of dimensionality reduction due to block based hashing and global memory sharing. We empirically validate the efficiency advantage of ROAST over HashedNet and that we can achieve high compression with ROAST.

References

- Buciluă, C., Caruana, R., and Niculescu-Mizil, A. Model compression. In *Proceedings of the 12th ACM SIGKDD international conference on Knowledge discovery and data mining*, pp. 535–541, 2006.
- Chen, W., Wilson, J., Tyree, S., Weinberger, K., and Chen, Y. Compressing neural networks with the hashing trick. In *International conference on machine learning*, pp. 2285–2294. PMLR, 2015.
- Coleman, C., Narayanan, D., Kang, D., Zhao, T., Zhang, J., Nardi, L., Bailis, P., Olukotun, K., Ré, C., and Zaharia, M. Dawnbench: An end-to-end deep learning benchmark and competition. *Training*, 100(101):102, 2017.
- Collet, Y. xxhash: Extremely fast hash algorithm, 2016. https://github.com/Cyan4973/xxHash [Accessed May 15, 2022].
- Desai, A., Chou, L., and Shrivastava, A. Random offset block embedding (robe) for compressed embedding tables

- in deep learning recommendation systems. *Proceedings* of Machine Learning and Systems, 4:762–778, 2022.
- Devlin, J., Chang, M.-W., Lee, K., and Toutanova, K. Bert: Pre-training of deep bidirectional transformers for language understanding. *arXiv preprint arXiv:1810.04805*, 2018.
- Diamos, G., Sengupta, S., Catanzaro, B., Chrzanowski, M.,
 Coates, A., Elsen, E., Engel, J., Hannun, A., and Satheesh,
 S. Persistent rnns: Stashing recurrent weights on-chip.
 In *International Conference on Machine Learning*, pp. 2024–2033. PMLR, 2016.
- Dosovitskiy, A., Beyer, L., Kolesnikov, A., Weissenborn, D., Zhai, X., Unterthiner, T., Dehghani, M., Minderer, M., Heigold, G., Gelly, S., et al. An image is worth 16x16 words: Transformers for image recognition at scale. *arXiv* preprint arXiv:2010.11929, 2020.
- Glorot, X. and Bengio, Y. Understanding the difficulty of training deep feedforward neural networks. In *Proceedings of the thirteenth international conference on artificial intelligence and statistics*, pp. 249–256. JMLR Workshop and Conference Proceedings, 2010.
- Han, S., Mao, H., and Dally, W. J. Deep compression: Compressing deep neural network with pruning, trained quantization and huffman coding. arXiv: Computer Vision and Pattern Recognition, 2016.
- Hrinchuk, O., Khrulkov, V., Mirvakhabova, L., Orlova, E., and Oseledets, I. Tensorized embedding layers. In *Find-ings of the Association for Computational Linguistics:* EMNLP 2020, pp. 4847–4860, 2020.
- HuggingFace. HuggingFace Transformer, 2022. https://github.com/huggingface/transformers [Accessed May 14, 2022].
- Lepikhin, D., Lee, H., Xu, Y., Chen, D., Firat, O., Huang, Y., Krikun, M., Shazeer, N., and Chen, Z. Gshard: Scaling giant models with conditional computation and automatic sharding. *arXiv* preprint arXiv:2006.16668, 2020.
- Mudigere, D., Hao, Y., Huang, J., Tulloch, A., Sridharan, S., Liu, X., Ozdal, M., Nie, J., Park, J., Luo, L., et al. High-performance, distributed training of large-scale deep learning recommendation models. *arXiv preprint arXiv:2104.05158*, 2021.
- Naumov, M., Mudigere, D., Shi, H. M., Huang, J., Sundaraman, N., Park, J., Wang, X., Gupta, U., Wu, C., Azzolini, A. G., Dzhulgakov, D., Mallevich, A., Cherniavskii, I., Lu, Y., Krishnamoorthi, R., Yu, A., Kondratenko, V., Pereira, S., Chen, X., Chen, W., Rao, V., Jia, B., Xiong, L., and Smelyanskiy, M. Deep learning recommendation model for personalization and recommendation systems. arXiv:1906.00091, 2019.

- NVIDIA Corporation. NVIDIA cuBLAS, 2022a. https://developer.nvidia.com/cublas [Accessed May 14, 2022].
- NVIDIA Corporation. NVIDIA CUTLASS, 2022b. https://github.com/NVIDIA/cutlass [Accessed May 14, 2022].
- Radford, A., Wu, J., Child, R., Luan, D., Amodei, D., Sutskever, I., et al. Language models are unsupervised multitask learners. *OpenAI blog*, 1(8):9, 2019.
- Simonyan, K. and Zisserman, A. Very deep convolutional networks for large-scale image recognition. *arXiv* preprint arXiv:1409.1556, 2014.
- Thompson, N. C., Greenewald, K., Lee, K., and Manso, G. F. Deep learning's diminishing returns: The cost of improvement is becoming unsustainable. *IEEE Spectrum*, 58(10):50–55, 2021.
- Tillet, P., Kung, H. T., and Cox, D. *Triton: An Intermediate Language and Compiler for Tiled Neural Network Computations*, pp. 10–19. Association for Computing Machinery, New York, NY, USA, 2019. ISBN 9781450367196. URL https://doi.org/10.1145/3315508.3329973.
- Weinberger, K., Dasgupta, A., Langford, J., Smola, A., and Attenberg, J. Feature hashing for large scale multitask learning. In *Proceedings of the 26th Annual International Conference on Machine Learning*, ICML '09, pp. 1113–1120, New York, NY, USA, 2009. Association for Computing Machinery. ISBN 9781605585161. doi: 10.1145/1553374.1553516. URL https://doi.org/10.1145/1553374.1553516.
- Yin, C., Acun, B., Wu, C.-J., and Liu, X. Tt-rec: Tensor train compression for deep learning recommendation models. *Proceedings of Machine Learning and Systems*, 3, 2021.
- Zhu, M. and Gupta, S. To prune, or not to prune: exploring the efficacy of pruning for model compression. *arXiv* preprint arXiv:1710.01878, 2017.

A. Societal impact

Our work is directed towards efficient machine learning that will reduce carbon footprint of model training and deployment. To the best of our knowledge, there is no negative societal impact of our work.

B. Additional Data

B.1. GMS vs LMS for Yelp

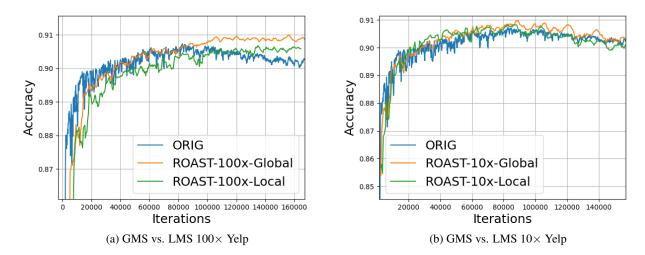


Figure 3. Separate plots for $10 \times$ and $100 \times$ ROAST for Yelp dataset for better visibility. Also, rolling mean of 5 measurements was used to reduce noise in the plots

As can be seen from the two plots in figure 3, it is clear the GMS performs superior to LMS in both the compression settings.

B.2. ResNet-50 on Imagenet

Table 6. Off-the-shelf ROAST compression to ImageNet dataset with ResNet-50 architecture without much hyperparameter tuning and limited running times. Run using: https://github.com/libffcv/ffcv-imagenet

Compression	Top-1	Top-5
2x	76.3	93.2
5x	74.3	92.1

C. Variance in quality over different runs

The figure 4 shows three runs of ROASTed BERT and BERT models

D. Theory

ROAST is a generalized model compression which performs operation specific system-friendly lookup and global memory sharing. This raises some interesting theoretical questions

D.1. Backward pass for model sharing weights across different components

A general function sharing a weight, say x across different components can be written as , f(x, g(x)) The interpretation is that x was used in g(.) and then again used ahead in f. (In case of MLP, we can think of x being used in multiple layers)

Let $f(g_1, g_2)$ where both g_1 and g_2 are functions of x.

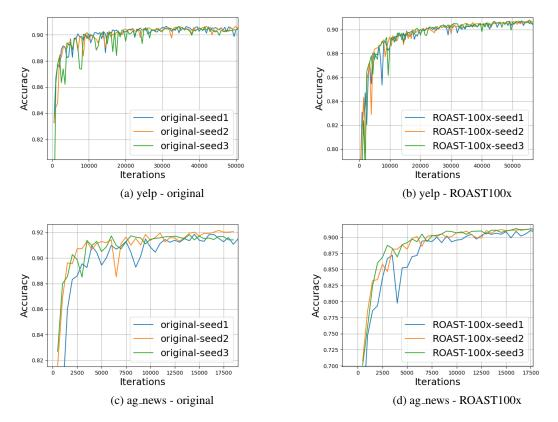


Figure 4. Three runs of original and ROAST-100x runs

$$\frac{\partial f(g_1, g_2)}{\partial x} = \frac{\partial f(g_1, g_2)}{\partial g_1} * \frac{\partial g_1}{\partial x} + \frac{\partial f(g_1, g_2)}{\partial g_2} * \frac{\partial g_2}{\partial x}$$
(10)

 $g_1 = x$ and $g_2 = g(x)$

$$\frac{\partial f(g_1, g_2)}{\partial x} = \frac{\partial f(x, g(y))}{\partial x}|_{y=x} + \frac{\partial f(y, g(x))}{\partial g(x)} * \frac{\partial g(x)}{\partial x}|_{y=x}$$
(11)

$$\frac{\partial f(g_1, g_2)}{\partial x} = \frac{\partial f(x, g(y))}{\partial x}|_{y=x} + \frac{\partial f(y, g(x))}{\partial x}|_{y=x}$$
(12)

Renaming,

$$\frac{\partial f(x,g(x))}{\partial x} = \frac{\partial f(z,g(y))}{\partial z}|_{y=x,z=x} + \frac{\partial f(z,g(y))}{\partial y}|_{y=x,z=x}$$
(13)

Thus, we can essentially consider each place where x appears as new variables and then gradient w.r.t x is just summation of partial derivatives of the function w.r.t these new variables. Thus, it is easy to implement this in the backward pass. In order to make sure that the memory utilization in backward pass is not of the order of the recovered model size, we do not use the auto-differentiation of tensorflow/pytorch. We implement our own backward pass and it can be found in the code.

D.2. Global feature hashing vs local feature hashing.

We can consider model compression techniques as dimensionality reduction of the parameter vector (a one dimensional vector of all parameters in a model) of size n into a vector of size $|\mathcal{M}| = m$. Quality of inner-product preservation is used as a metric to measure the quality of dimensionality reduction. In terms of dimensionality reduction, ROAST uses ROBE hashing (Desai et al., 2022), which showed that chunk based hashing is theoretically better than hashing individual elements. In this section, we analyse GMS proposal of ROAST against LMS of HashedNet. For the purpose of this comparison we assume a chunk size of 1. Consider two parameter vectors $x, y \in R^n$. We are interested in how inner product between these parameter vectors are preserved under hashing. Let $x = [x_1x_2...x_k]$ and $y = [y_1y_2...y_k]$ be composed of k pieces of sizes $n_1, n_2, ...n_k$. In LMS, let each piece be mapped into memory of size $f_i m$ where $\sum_i f_i = 1$.

The estimators of inner product in the GMS case can be written as,

$$\widehat{\langle x, y \rangle}_{G,m} = \sum_{j=1}^{m} (\sum_{i=1}^{n} \mathbb{I}(h(i)=j)g(i)x[i]) (\sum_{i=1}^{n} \mathbb{I}(h(i)=j)g(i)y[i])$$

$$(14)$$

The estimate of inner product with LMS can be written as,

$$\widehat{\langle x, y \rangle}_{L,m,\vec{f}} = \sum_{l=1}^{k} \sum_{j=1}^{f_{l}m} (\sum_{i=1}^{n_{l}} \mathbb{I}(h(i)=j)g(i)x_{l}[i]) (\sum_{j=1}^{n_{l}} \mathbb{I}(h(i)=j)g(i)y_{l}[i]) = \sum_{l=1}^{k} \widehat{\langle x_{l}, y_{l} \rangle}_{G,(f_{i}m)}$$
(15)

Note that

$$\widehat{\langle x, y \rangle}_{L,m,\vec{f}} = \sum_{l=1}^{k} \widehat{\langle x_l, y_l \rangle}_{G,(f_l m)} \tag{16}$$

The GMS estimator is the standard feature hashing estimator and the LMS is essentially sum of GMS estimators for each of the piece. as E[g(i)] = 0, it is easy to check by linearity of expectations that estimators are unbiased. The suffix L refers to local hashing and G refers to global hashing.

$$E_G = \mathbb{E}(\widehat{\langle x, y \rangle}_{G,m}) = \langle x, y \rangle \tag{17}$$

$$E_L = \mathbb{E}(\widehat{\langle x, y \rangle}_{L, m, \vec{f}}) = \langle x, y \rangle \tag{18}$$

Let us now look at the variance. Let us follow the following notation,

- $V_G = \mathbb{V}(\widehat{\langle x,y \rangle}_{G.m})$. GMS variance of entire vectors
- $V_L = \mathbb{V}(\widehat{\langle x,y \rangle}_{L,m,\vec{f}})$. LMS variance of entire vectors
- $V_l = \mathbb{V}(\widehat{\langle x_l, y_l \rangle}_{G.f.m})$. variance of each piece

we can write V_l as follows. The following equation is easy to derive and it can be found the lemma 2 of (Weinberger et al., 2009)

$$V_l = \frac{1}{f_l} \frac{1}{m} \left(\sum_{i \neq j} a_i^2 b_j^2 + \sum_{i \neq j} a_i b_i a_j b_j \right) \text{ where } x_l = (a_1, a_2 ... a_{n_l}) \text{ and } y_l = (b_1, b_2 ... b_{n_l})$$
(19)

As, each of the piece is independently hashed in LMSss, we can see

$$V_L = \sum_{l=1}^k V_l \tag{20}$$

Let us now look at V_G . Again, using lemma 2 from (Weinberger et al., 2009)

$$V_G = \frac{1}{m} \left(\sum_{i \neq j} x_i^2 y_j^2 + \sum_{i \neq j} x_i y_i x_j y_j \right)$$
 (21)

The expression can be split into terms that belong to same pieces and those across pieces

$$\begin{split} V_G &= \frac{1}{m} \sum_{l=1}^k (\sum_{i \neq j \in \text{piece-l}} x_i^2 y_j^2 + \sum_{i \neq j \in \text{piece-l}} x_i y_i x_j y_j) \\ &+ \frac{1}{m} \sum_{l1=1}^k \sum_{l2=1, l1 \neq l2}^k (\sum_{i \in \text{piece-l1}, j \in \text{pieces-l2}} (x_i^2 y_j^2) + \sum_{i \in \text{piece-l1}, j \in \text{pieces-l2}} x_i y_i x_j y_j)) \end{split}$$

$$V_G = \sum_{l=1}^k f_l V_l + \frac{1}{m} \sum_{l=1}^l \sum_{l=1, l1 \neq l2}^l ||x_{l1}||_2^2 ||y_{l2}||_2^2 + \langle x_{l1}, y_{l2} \rangle \langle x_{l2}, y_{l2} \rangle$$
 (22)

Observation 1: In V_L we can see that there are terms with $\frac{1}{f_l}$ which makes it unbounded. It makes sense as if number of pieces increase a lot a lot of compressions will not work for example if number of peices $> |\mathcal{M}|$. Also, it will affect V_L a lot when some f_l is very small which can often be the case. For example, generally embedding tables in DLRM model are much larger than that of matrix multiplication modules (MLP), which can make $f \approx 0.001$ for MLP components.

Observation 2: Practically we can assume each piece, no matter the size of the vector, to be of same norm. The reason lies in initialization. According to Xavier's initialization the weights of a particular node are initialized with norm 1. So for now lets assume a more practical case of all norms being equal to $\sqrt{\alpha}$. Also, in order to make the comparisons we need to consider some average case over the data. So let us assume that under independent randomized data assumption, the expected value of all inner products are β . With this, in expectation over randomized data, we have

$$V_G = \sum_{l} f_l V_l + \frac{k(k-1)}{m} (\alpha^2 + \beta^2)$$
 (23)

Now note that,

$$V_l = \frac{1}{f_l} \frac{1}{m} \left(\sum_{i \neq j} a_i^2 b_j^2 + \sum_{i \neq j} a_i b_i a_j b_j \right) \text{ where } x_l = (a_1, a_2 ... a_{n_l}) \text{ and } y_l = (b_1, b_2 ... b_{n_l})$$
 (24)

(dropping the subscript "l" below)

$$V_{l} = \frac{1}{f_{l}} \frac{1}{m} ((||x||_{2}^{2}||y||_{2}^{2} + \langle x, y \rangle^{2}) - 2 \sum_{i} x_{i}^{2} y_{i}^{2})$$
(25)

$$V_{l} = \frac{1}{f_{l}} \frac{1}{m} ((\alpha^{2} + \beta^{2}) - 2 \sum_{i} x_{i}^{2} y_{i}^{2}) \approx \frac{1}{f_{l}} \frac{1}{m} ((\alpha^{2} + \beta^{2}))$$
 (26)

Note that for each negative term, there are n_l positive terms. To simplify we disregard this term in the equation above. This is an approximation which is practical and only made to get a sense of V_L and V_G relation.

Table 7. Inference times of different square weight matrices using an input batch of 512. For ROAST, the tile parameters of each matrix multiplication are autotuned. The measurements were taken using TF32 on a NVIDIA A100 GPU (48GB). We used PyTorch's matmul function (MM) for the full uncompressed matrix multiplication. ■:bad ■: good

	Inference time (ms)									
			Weight matrix dimensions ($Dim \times Dim$)							
Model	M size ↓	512	1024	2048	4096	8096	10240	20480	Average	
Full size \rightarrow		1MB	4MB	16MB	64MB	128MB	420MB	1.6GB		
PyTorch-MM		0.10	0.11	0.12	0.22	0.69	1.18	3.91	0.91	
	4MB	0.31	0.34	0.63	2.02	6.20	9.67	35.22	7.77	
	32MB	0.31	0.41	0.86	3.64	13.66	22.11	92.40	19.06	
HashedNet	64MB	0.31	0.46	1.09	6.47	31.21	42.45	178.07	37.15	
Hasheunet	128MB	0.31	0.60	1.62	9.10	34.62	56.03	229.31	47.37	
	256MB	0.32	0.62	1.82	10.25	38.28	62.67	256.22	52.88	
	512MB	0.33	0.68	2.05	10.59	40.55	65.74	272.23	56.03	
	4MB	0.28	0.30	0.27	0.48	0.99	1.36	4.83	1.22	
	32MB	0.28	0.29	0.27	0.44	1.01	1.38	4.88	1.22	
ROAST	64MB	0.28	0.29	0.27	0.44	1.00	1.40	4.93	1.23	
ROASI	128MB	0.30	0.27	0.27	0.45	1.01	1.39	4.91	1.23	
	256MB	0.30	0.27	0.27	0.44	1.01	1.40	4.90	1.23	
	512MB	0.30	0.30	0.27	0.45	1.02	1.39	4.95	1.24	

$$V_{L} - V_{G} = \sum_{l} V_{l} - \sum_{l} f_{l} V_{l} - \frac{k(k-1)}{m} (\alpha^{2} + \beta^{2})$$

$$V_{L} - V_{G} = \sum_{l} \frac{1}{m} (\frac{1}{f_{l}} - 1)((\alpha^{2} + \beta^{2})) - \frac{k(k-1)}{m} (\alpha^{2} + \beta^{2})$$

$$V_{L} - V_{G} = \sum_{l} \frac{1}{m} (\frac{1}{f_{l}} - 1)((\alpha^{2} + \beta^{2}) - \frac{k(k-1)}{m} (\alpha^{2} + \beta^{2})$$

$$V_{L} - V_{G} \ge \frac{k(k-1)}{m} ((\alpha^{2} + \beta^{2}) - \frac{k(k-1)}{m} (\alpha^{2} + \beta^{2})$$

$$V_{L} - V_{G} \ge 0$$

Note that we ignored a term which reduces the V_L a bit, The above equation shows even for the best case, V_G might be slightly more than V_L . However for general case where harmonic mean is much worse than arithmetic mean, V_L will be much larger depending on exact f_l s

E. ROAST-MM latency measurements

E.1. Inference optimization

See Table 7

E.2. Training optimization

See Tables 8, 9, 10, 11

			forward(ms) (optimized for forward + backward)									
			dim (Matrix dimension = dim x dim)									
	Memory (mb)	512	1024	2048	4096	8096	10240	20480	Average			
Full (uncompressed)		0.16	0.12	0.12	0.24	0.66	0.91	3.03	0.75			
	4	0.37	0.35	0.65	2.04	6.23	9.62	35.64	7.84			
	32	0.39	0.42	0.90	3.67	13.73	22.06	92.83	19.14			
HashedNet	64	0.33	0.47	1.11	6.45	25.78	42.51	178.20	36.41			
Hasheunet	128	0.28	0.56	1.61	9.07	34.21	56.07	229.34	47.31			
	256	0.20	0.54	1.72	9.95	38.17	62.47	258.11	53.02			
	512	0.14	0.50	1.88	10.37	40.40	65.43	272.19	55.84			
	4	0.30	0.31	0.31	0.50	1.43	2.01	7.54	1.77			
	32	0.30	0.33	0.35	0.55	1.44	2.09	7.59	1.81			
ROAST	64	0.29	0.31	0.33	0.56	1.45	2.08	7.80	1.83			
KOASI	128	0.25	0.27	0.28	0.54	1.41	2.09	7.84	1.81			
	256	0.16	0.18	0.19	0.46	1.33	2.02	7.82	1.74			
	512	0.21	0.06	0.13	0.41	1.29	1.97	4.98	1.29			

Table 8. Inference (forward pass time) for different shapes of square weight matrix with input batch of 512. The tile-parameters of multiplication are optimized for each function over "forward + backward" pass .The measurements are taken with tf32 on A100 (48GB)

			backward(ms) (optimized for forward + backward)									
			dim (Matrix dimension = dim x dim)									
	Memory (mb)	512	1024	2048	4096	8096	10240	20480	Average			
Full (uncompressed)		0.35	0.22	0.24	0.48	1.35	2.01	7.65	1.76			
	4	0.65	0.53	0.95	2.60	8.51	13.21	56.59	11.86			
	32	0.68	0.69	1.80	6.36	24.13	38.95	160.54	33.31			
HashedNet	64	0.74	1.06	2.81	10.78	41.35	67.02	271.86	56.52			
Hasheunet	128	0.91	1.34	3.40	12.41	51.00	81.25	337.31	69.66			
	256	1.29	1.84	4.02	14.57	58.03	91.18	376.83	78.25			
	512	2.08	2.62	4.90	16.24	62.45	98.46	391.46	82.60			
	4	0.54	0.54	0.60	1.20	2.54	3.72	13.99	3.30			
	32	0.57	0.61	0.69	1.06	2.71	4.04	15.07	3.54			
ROAST	64	0.64	0.73	0.77	1.17	2.82	4.18	15.50	3.69			
KOASI	128	0.79	0.81	0.89	1.38	3.17	4.73	18.30	4.30			
	256	1.19	1.17	1.27	1.77	3.56	5.17	18.33	4.64			
	512	2.11	1.92	2.12	2.53	4.33	5.98	22.71	5.96			

Table 9. Backward pass for different shapes of square weight matrix with input batch of 512. The tile-parameters of multiplication are optimized for each function over "forward + backward" pass .The measurements are taken with tf32 on A100 (48GB)

		update weights (optim.step())(ms)									
								ackward			
								m x dim)			
optim	Model	msize	512	1024	2048	4096	8096	10240	20480	Average	
adagrad	Full		0.14	0.11	0.15	0.60	2.16	3.41	13.45	2.86	
		4	0.14	0.11	0.11	0.11	0.11	0.12	0.54	0.18	
		32	0.35	0.33	0.33	0.33	0.33	0.34	0.36	0.34	
	HashedNet	64	0.61	0.61	0.61	0.61	0.61	0.62	0.61	0.61	
	Trasficultet	128	1.15	1.14	1.14	1.14	1.15	1.19	1.18	1.15	
		256	2.22	2.21	2.21	2.21	2.22	2.26	3.87	2.46	
		512	4.36	4.36	4.35	4.35	4.37	4.40	4.47	4.38	
		4	0.11	0.11	0.11	0.11	0.12	0.11	0.11	0.11	
		32	0.33	0.34	0.34	0.33	0.33	0.33	0.33	0.33	
	ROAST	64	0.60	0.61	0.61	0.60	0.61	0.61	0.61	0.61	
	ROASI	128	1.14	1.14	1.14	1.14	1.14	1.14	1.14	1.14	
		256	2.21	2.21	2.21	2.21	2.21	2.21	2.21	2.21	
		512	4.38	4.35	4.36	4.35	4.35	4.36	4.35	4.36	
	Full		0.15	0.15	0.23	1.06	3.89	6.18	24.47	5.16	
		4	0.15	0.23	0.16	0.16	0.16	0.16	0.16	0.17	
		32	0.57	0.57	0.57	0.57	0.57	0.57	0.59	0.57	
	HashedNet	64	1.06	1.06	1.06	1.06	1.06	1.06	1.16	1.08	
	Hasiledinet	128	2.03	2.05	2.04	2.04	2.05	2.04	2.23	2.07	
		256	3.98	3.99	3.98	3.99	4.00	4.00	4.22	4.02	
adam		512	7.89	7.89	7.89	7.89	7.91	7.90	8.13	7.93	
		4	0.15	0.23	0.15	0.16	0.16	0.15	0.16	0.17	
		32	0.57	0.57	0.57	0.57	0.57	0.57	0.57	0.57	
	ROAST	64	1.07	1.06	1.06	1.06	1.06	1.07	1.06	1.06	
	KOASI	128	2.05	2.03	2.04	2.04	2.03	2.04	2.04	2.04	
		256	4.01	3.98	3.99	3.99	3.99	3.99	3.99	3.99	
		512	7.89	7.89	7.89	7.89	7.89	7.89	7.89	7.89	
	Full		0.08	0.07	0.08	0.20	0.62	0.97	3.92	0.85	
		4	0.08	0.07	0.08	0.07	0.07	0.08	0.08	0.08	
		32	0.12	0.12	0.12	0.12	0.12	0.12	0.17	0.13	
	HashedNet	64	0.19	0.20	0.20	0.20	0.20	0.21	0.31	0.22	
	nasiledinet	128	0.35	0.34	0.34	0.35	0.35	0.37	0.48	0.37	
		256	0.64	0.64	0.64	0.64	0.65	0.67	0.83	0.67	
sgd		512	1.23	1.23	1.23	1.23	1.25	1.24	1.25	1.24	
		4	0.07	0.07	0.07	0.08	0.07	0.07	0.23	0.10	
		32	0.12	0.12	0.13	0.12	0.12	0.12	0.12	0.12	
	DOACT	64	0.22	0.19	0.20	0.19	0.19	0.20	0.29	0.21	
	ROAST	128	0.34	0.35	0.34	0.34	0.34	0.35	0.40	0.35	
		256	0.64	0.65	0.64	0.64	0.64	0.65	0.64	0.64	
		512	1.27	1.23	1.23	1.23	1.28	1.23	1.62	1.30	

Table 10. Weight update operation (optimizer.step()) for different shapes of square weight matrix with input batch of 512. The tile-parameters of multiplication are optimized for each function over "forward + backward" pass .The measurements are taken with tf32 on A100 (48GB)

		total = fwd + bkwd + optimize (ms)									
				(op	timized	for forw	ard + bac	ckward)			
				di	m (Matri	x dimens	sion = dim	x dim)			
optim	Model	msize	512	1024	2048	4096	8096	10240	20480	Average	
adagrad	Full		0.65	0.46	0.51	1.32	4.17	6.33	24.13	5.37	
		4	1.16	0.99	1.71	4.74	14.86	22.95	92.78	19.88	
		32	1.43	1.44	3.03	10.37	38.19	61.35	253.72	52.79	
	HashedNet	64	1.68	2.14	4.53	17.83	67.74	110.15	450.66	93.53	
	Hasiledinet	128	2.34	3.04	6.15	22.62	86.36	138.51	567.83	118.12	
		256	3.71	4.59	7.95	26.73	98.42	155.92	638.80	133.73	
		512	6.58	7.47	11.13	30.96	107.21	168.30	668.12	142.83	
		4	0.95	0.95	1.02	1.81	4.09	5.84	21.64	5.19	
		32	1.21	1.27	1.38	1.94	4.49	6.46	23.00	5.68	
	ROAST	64	1.54	1.64	1.70	2.34	4.87	6.86	23.90	6.12	
	KOASI	128	2.18	2.22	2.31	3.06	5.72	7.97	27.28	7.25	
		256	3.57	3.56	3.67	4.43	7.10	9.40	28.35	8.58	
		512	6.70	6.32	6.62	7.29	9.97	12.31	32.04	11.61	
	Full		0.50	0.48	0.60	1.78	5.89	9.11	35.01	7.62	
		4	1.00	1.56	1.76	4.81	14.94	23.07	86.76	19.13	
		32	1.43	1.78	3.29	10.60	38.45	61.64	253.20	52.91	
	HashedNet	64	2.03	2.63	4.97	18.35	68.28	110.63	450.86	93.96	
	Hasiledinet	128	3.18	4.27	7.02	23.54	87.47	139.30	568.72	119.07	
		256	5.45	6.30	9.71	28.66	100.19	157.55	633.80	134.52	
adam		512	10.08	10.94	14.64	34.56	110.71	171.67	672.24	146.41	
		4	1.00	1.27	1.05	1.86	4.06	5.89	21.71	5.26	
		32	1.45	1.56	1.52	2.21	4.72	6.69	23.28	5.92	
	ROAST	64	2.13	2.02	2.18	2.80	5.34	7.39	24.35	6.60	
	KOASI	128	3.26	3.11	3.23	3.95	6.62	8.85	28.22	8.18	
		256	5.82	5.33	5.45	6.21	8.97	11.15	30.19	10.45	
		512	9.82	9.87	10.14	10.90	13.52	15.82	35.59	15.09	
	Full		0.44	0.43	0.46	0.90	2.62	3.90	14.68	3.35	
		4	1.25	0.95	1.70	4.72	14.76	22.96	86.70	19.01	
		32	0.99	1.23	2.86	10.17	38.10	61.16	252.99	52.50	
	HashedNet	64	1.16	1.84	4.11	17.51	67.28	109.78	450.34	93.15	
	Hasiledinet	128	1.59	2.24	5.28	21.84	85.46	137.54	566.88	117.26	
		256	2.21	3.00	6.35	25.19	96.91	154.43	630.75	131.26	
sgd		512	3.42	4.28	8.06	27.91	104.03	164.94	665.29	139.70	
		4	0.92	0.92	0.98	1.79	3.94	5.82	22.39	5.25	
		32	0.95	1.00	1.17	1.75	4.28	6.25	22.77	5.45	
	ROAST	64	1.62	1.15	1.26	1.92	4.45	6.45	24.01	5.84	
	NOASI	128	1.38	1.44	1.52	2.26	4.90	7.25	27.18	6.56	
		256	2.04	2.10	2.14	2.85	5.53	7.91	26.98	7.08	
		512	3.56	3.20	3.36	4.18	7.10	9.17	31.20	8.82	

Table 11. Total training step time for different shapes of square weight matrix with input batch of 512. The tile-parameters of multiplication are optimized for each function over "forward + backward" pass . The measurements are taken with tf32 on A100 (48GB)